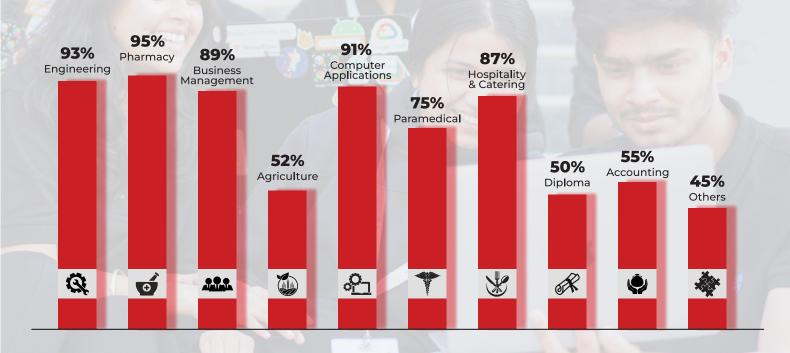




PERCENTAGE OF PLACEMENTS
BY COURSE

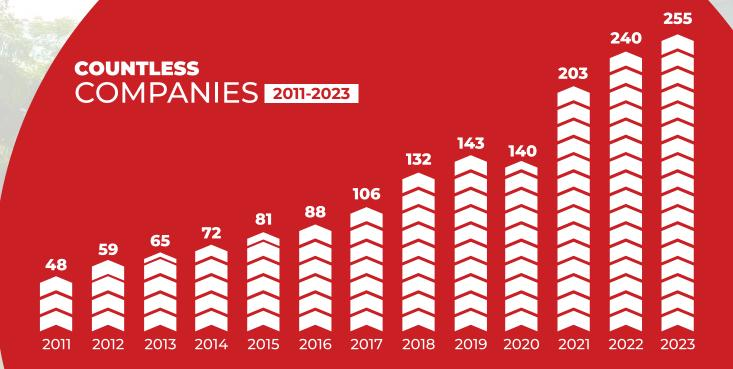


INSIGHTS OF DIVERSE TRENDS
IN INDUSTRY DEMANDS

2023-24 Academic Year



COMPANIES VISITED
FOR CAMPUS PLACEMENT DRIVES



Over the past 13 years, campus placement drives featured a mix of Industry Leaders and startups, offering diverse roles. They facilitated invaluable connections, bridging academia and industry for students' career growth



INDUSTRY LEADING
PAY PACKAGES OFFERED

2023 **50**LPA

2022 **50**LPA

2021 **48**LPA

2020 **37LPA**

2019 **25.5LPA**

2018 **20LPA**

2017 **15LPA**

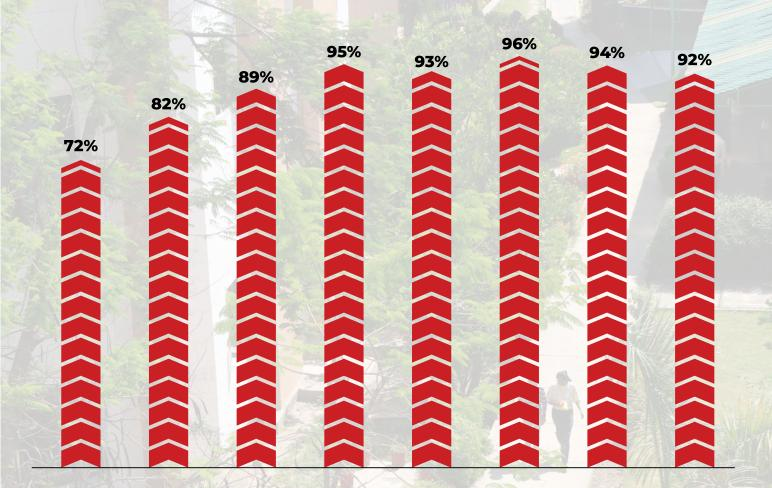
acement Drive

CHARTING EXCELLENCE

Unveiling the Highest Salary Packages



STUDENT PLACEMENT TRENDS
SUCCESS RATES 2016- 2023



MAPPING THE JOURNEY

Graphical Insights Unveiling Trends, Triumphs, and Transformations



MSIGHTS

COURSEWISE PLACEMENT TRENDSPATHWAYS TO PROFESSIONAL EXCELLENCE

BACHELOR OF TECHNOLOGY

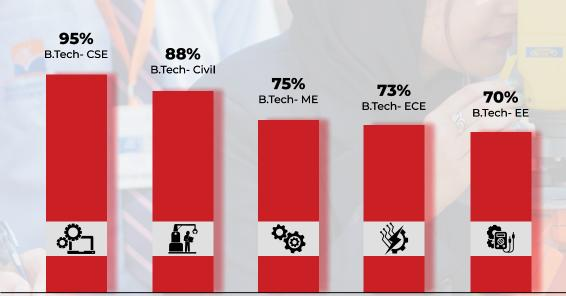
(B.Tech)

Mapping Career Opportunities, Trends, and Success Stories in a Snapshot

Where Numbers
Paint a Picture of
ACHIEVEMENT



PERCENTAGE OF PLACEMENTS
ACROSS B.TECH DISCIPLINES

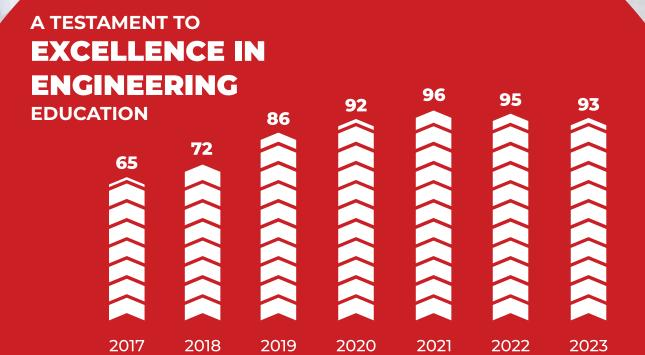


ACHIEVING HIGH PLACEMENT RATES

ACROSS ALL COURSES



ASCENDING PLACEMENT TRENDS
YEARWISE



Illuminating the Persistent Commitment to Academic Excellence and Industry Relevance in Engineering Education



B.TECH STUDENTS GARNERING **TOP TIER PAY PACKAGES**

2023 **45.5**LPA

2022 **44LPA**

2021 **42**LPA

2020 **33.5LPA**

2019 **25LPA**

2018 **15.5**LPA

2017 **9.2**LPA

REDIFINING STANDARDS

Unveiling the Highest Salary Packages



HIGHLIGHTS

STUDENT-TO-PLACEMENT RATIOS

IN ENGINEERING COURSES

STUDENTS
PLACED
250

STUDENTS
APPEARED
285

COMPANIES VISITED
290

HIGHLIGHTING THE EFFECTIVENESS

OF OUR PROGRAMS IN ENSURING CAREER READINESS
AND JOB MARKET INTEGRATION



MSIGHTS

COURSEWISE PLACEMENT TRENDS PATHWAYS TO PROFESSIONAL EXCELLENCE

MASTER OF BUSINESS ADMINISTRATION

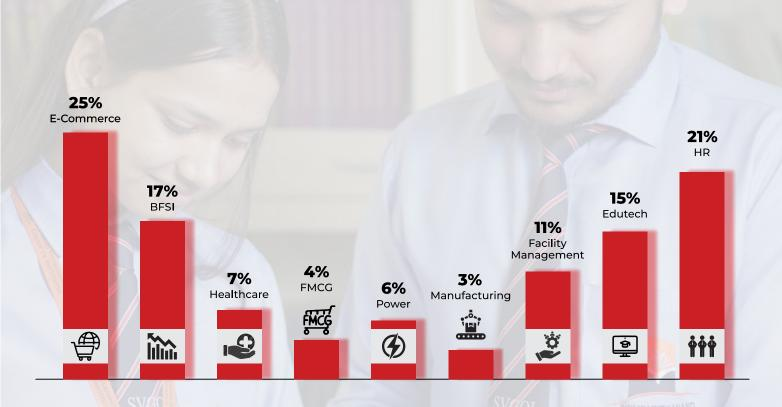
MBA

Mapping Career Opportunities, Trends, and Success Stories in a Snapshot

Where Numbers
Paint a Picture of
ACHIEVEMENT



PERCENTAGE OF PLACEMENTS
ACROSS VARIOUS SECTORS

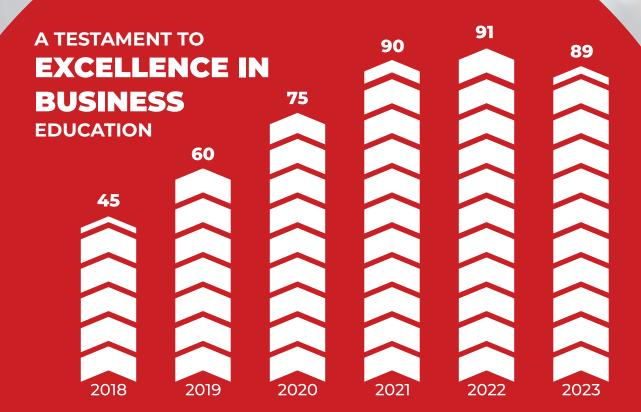


ACHIEVING HIGH PLACEMENT RATES

ACROSS A RANGE OF INDUSTRY DOMAINS



ASCENDING PLACEMENT TRENDS
YEARWISE



Illuminating the Persistent Commitment to Academic Excellence and Industry Relevance in Business Education



MBA STUDENTS GARNERING
TOP TIER PAY PACKAGES

2023 **29LPA**

2022 **26LPA**

2021 **26LPA**

2020 **20.5LPA**

2019 **18LPA**

2018 **13.5**LPA

2017 **6.5**LPA

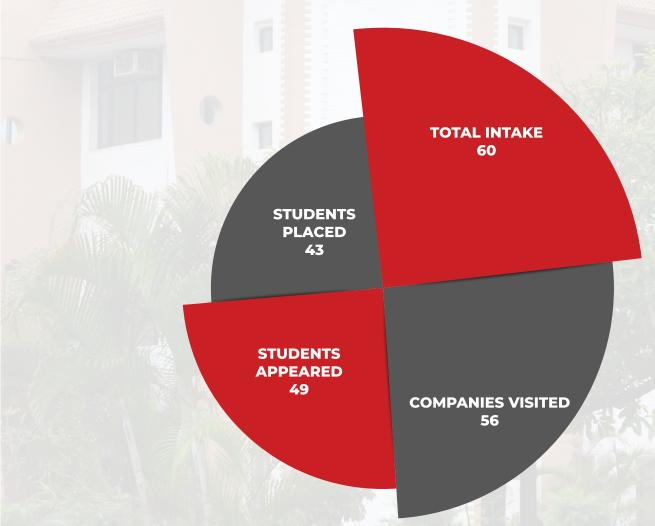
REDIFINING STANDARDS

Unveiling the Highest Salary Packages



HIGHLIGHTS

STUDENT-TO-PLACEMENT RATIOS
IN BUSINESS MANAGEMENT COURSES



HIGHLIGHTING THE EFFECTIVENESS

OF OUR PROGRAMS IN ENSURING CAREER READINESS
AND JOB MARKET INTEGRATION



MSIGHTS

COURSEWISE PLACEMENT TRENDSPATHWAYS TO PROFESSIONAL EXCELLENCE

SWAMI VIVEKANAND COLLEGE OF PHARMACY

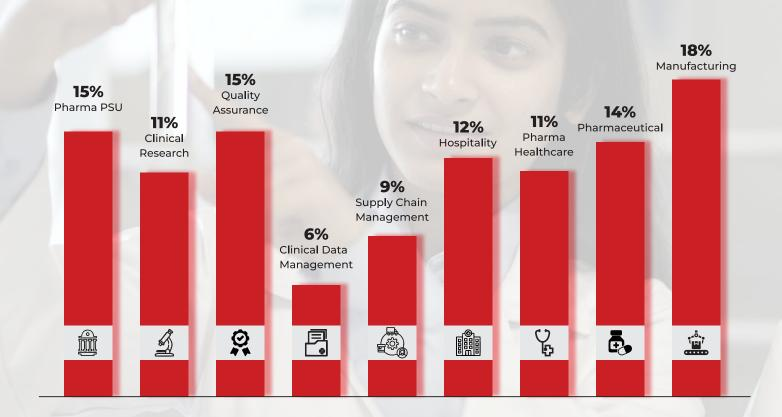
PHARMACY

Mapping Career Opportunities, Trends, and Success Stories in a Snapshot

Where Numbers
Paint a Picture of
ACHIEVEMENT



PERCENTAGE OF PLACEMENTS
ACROSS PHARMA SECTORS

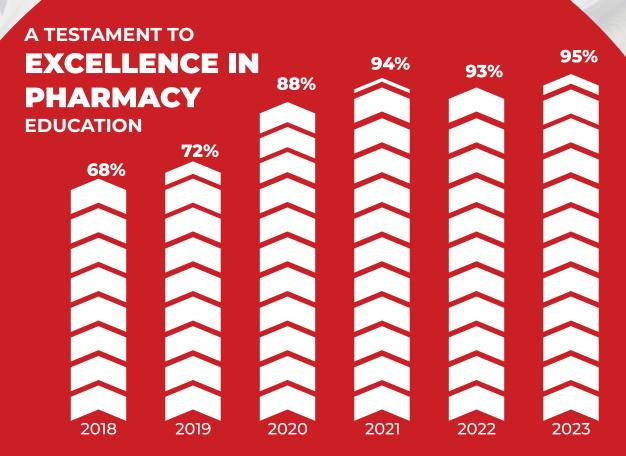


ACHIEVING HIGH PLACEMENT RATES

ACROSS A RANGE OF INDUSTRY DOMAINS



ASCENDING PLACEMENT TRENDS
YEARWISE



Illuminating the Persistent Commitment to Academic Excellence and Industry Relevance in Pharmacy Education



PHARMACY STUDENTS GARNERING
TOP TIER PAY PACKAGES

2023 **25LPA**

2022 **21LPA**

2021 **19LPA**

2020 **14.5**LPA

2019 **9.8**LPA

2018 **7.5LPA**

2017 **6.2**LPA

REDIFINING STANDARDS

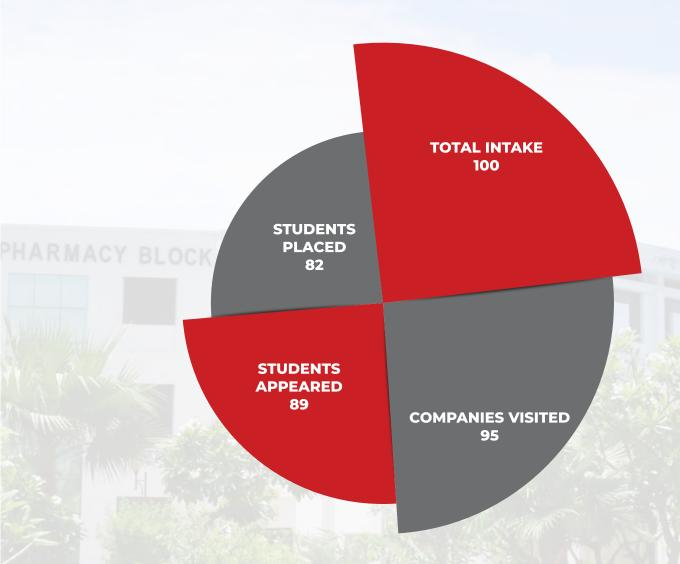
Unveiling the Highest Salary Packages



HIGHLIGHTS

STUDENT-TO-PLACEMENT RATIOS

IN PHARMACY COURSES



HIGHLIGHTING THE EFFECTIVENESS

OF OUR PROGRAMS IN ENSURING CAREER READINESS
AND JOB MARKET INTEGRATION



MSIGHTS

COURSEWISE PLACEMENT TRENDSPATHWAYS TO PROFESSIONAL EXCELLENCE

MASTER OF COMPUTER APPLICATIONS

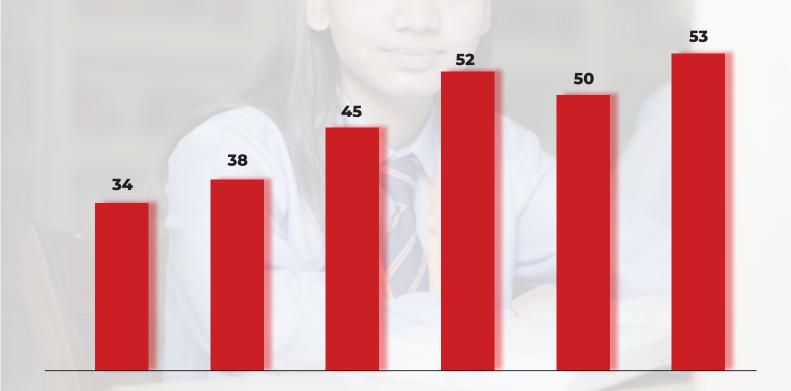
MCA

Mapping Career Opportunities, Trends, and Success Stories in a Snapshot

Where Numbers
Paint a Picture of
ACHIEVEMENT



NUMBER OF PLACED STUDENTS
ACROSS IT SECTORS

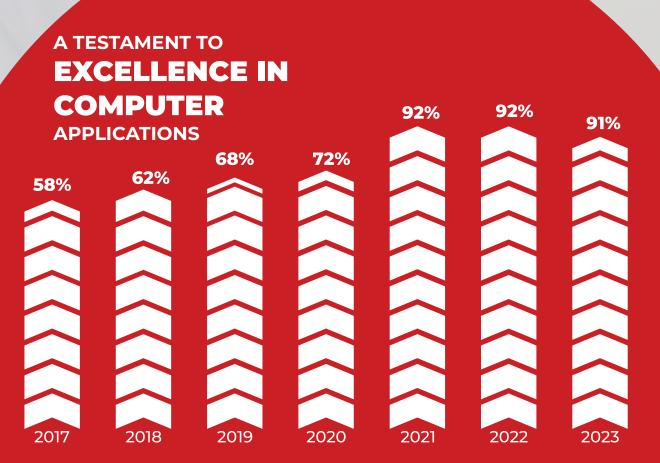


ACHIEVING HIGH PLACEMENT RATES

ACROSS A RANGE OF INDUSTRY DOMAINS



ASCENDING PLACEMENT TRENDS
YEARWISE



Illuminating the Persistent Commitment to Academic Excellence and Industry Relevance in Pharmacy Education



COMPUTER APPLICATION STUDENTS GARNERING
TOP TIER PAY PACKAGES

2023 **24LPA**

2022 **23LPA**

2021 **22LPA**

2020 **19**LPA

2019 **18LPA**

2018 **12LPA**

2017 **3 3 3 9 LPA**

REDIFINING STANDARDS

Unveiling the Highest Salary Packages



INSIGHTS

COURSEWISE PLACEMENT TRENDSPATHWAYS TO PROFESSIONAL EXCELLENCE

HOTEL MANAGEMENT & CATERING TECHNOLOGY

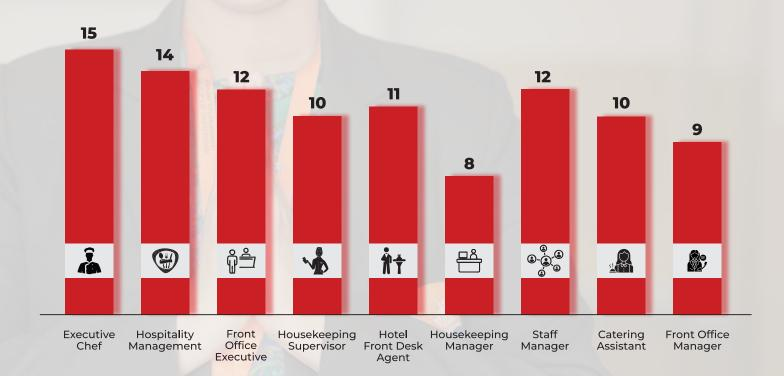
HMCT

Mapping Career Opportunities, Trends, and Success Stories in a Snapshot

Where Numbers
Paint a Picture of
ACHIEVEMENT



PERCENTAGE OF PLACEMENTS
ACROSS HOSPITALITY SECTORS

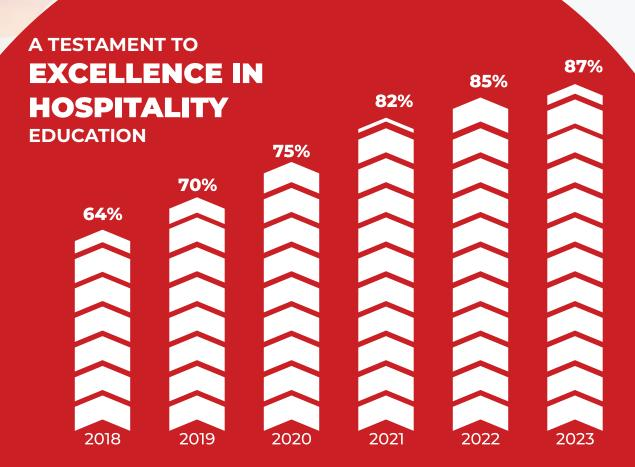


ACHIEVING HIGH PLACEMENT RATES

ACROSS A RANGE OF INDUSTRY DOMAINS



ASCENDING PLACEMENT TRENDS
YEARWISE



Illuminating the Persistent Commitment to Academic Excellence and Industry Relevance in Pharmacy Education



HOSPITALITY STUDENTS GARNERING
TOP TIER PAY PACKAGES

2023 **24LPA**

2022 **22.5**LPA

2021 **22LPA**

2020 **18.5**LPA

2019 **14.6**LPA

2018 **9LPA**

2017 **5.5**LPA

REDIFINING STANDARDS

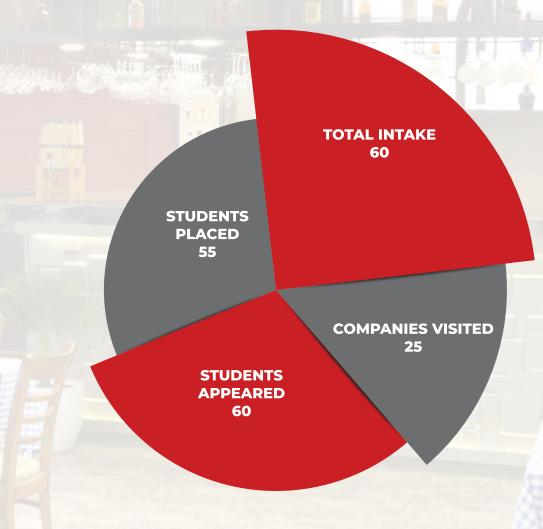
Unveiling the Highest Salary Packages



HIGHLIGHTS

STUDENT-TO-PLACEMENT RATIOS

IN HOSPITALITY COURSES



HIGHLIGHTING THE EFFECTIVENESS

OF OUR PROGRAMS IN ENSURING CAREER READINESS
AND JOB MARKET INTEGRATION



SWAMI VIVEKANAND GROUP OF INSTITUTES

Chandigarh-Patiala National Highway, Near Banur, Chandigarh

Toll Free 1800 120 1200 | Helpline 9465233333